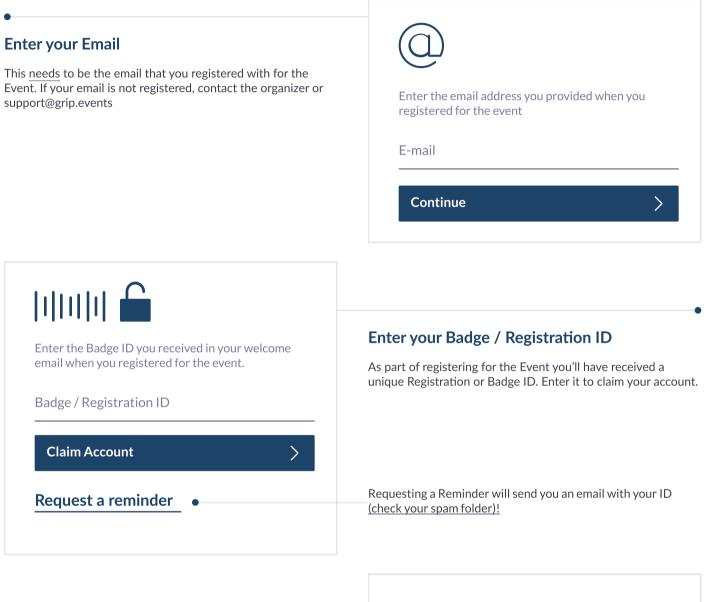


Exhibitor Event Networking Guide

Accessing your Account

All you need to access your account is for your email address to be registered with the event. Then just follow the steps below.



Create a Password

You'll use this password moving forward to access your account on Grip. You can always reset it in case you forget it.



Please create a password for your account and use this password the next time you log in.

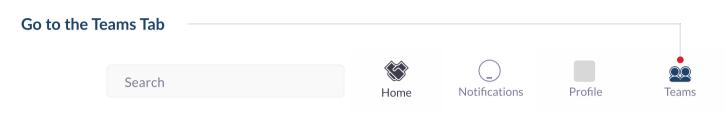
Password

Login

>

Teams (Exhibitor & Sponsor Portal)

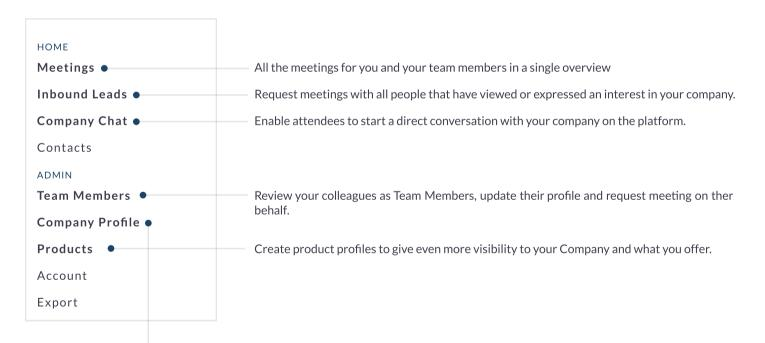
Teams is a criticial element of the platform for exhibitors and sponsors. This page explains how to access it and some of its key features.



Creating your Team

If you're the first person from your Company signing in you'll be presented with the option to "Create a Team". Enter your Company Name. This is very important if you want to take advance of the features outlined below.

Powerful functionality for your Company



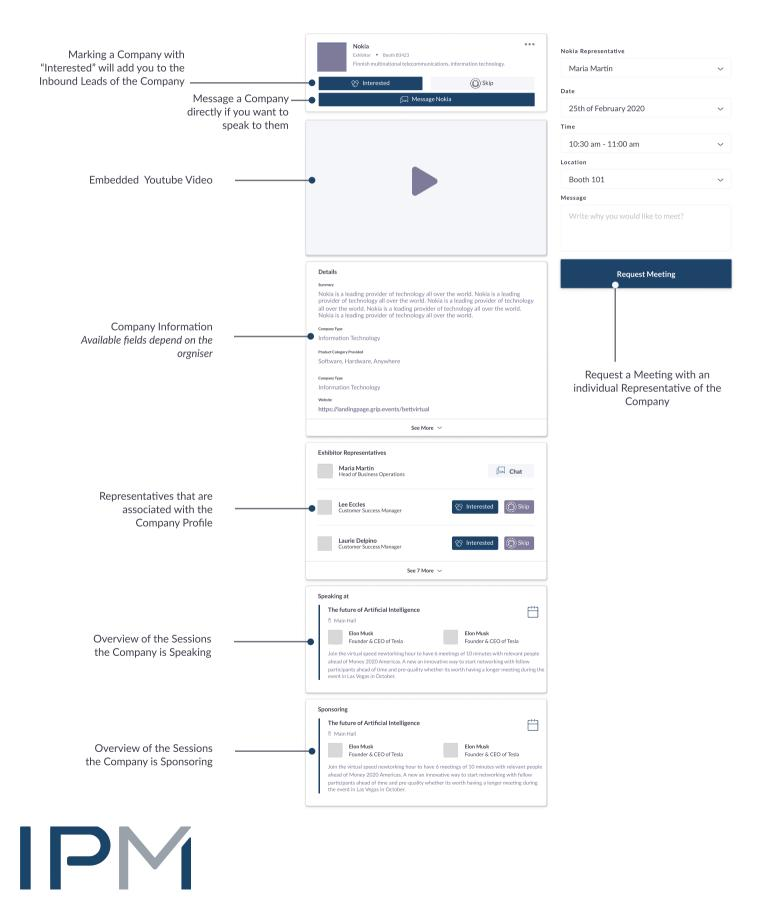
Edit the Company Profile

It is critical that your company profile looks as great as it can. Add images, a description and eventspecific custom profile fields to make it appear across the platform as frequently as possible.



Company Profiles

Company Booth Profiles bring plenty of opportunities for companies to showcase their unique capabilities and products in a single overview. Simple to set up and easy for attendees to explore.



Networking

Connections and Meetings are a core element of a successful event experience. We've made this as easy as possible distilling it down to just 4 simple steps to get a calendar full of meetings:

Request

Get recommendations, search and scroll through lists to request meetings for a time and date that works for you.

Accept

Receive incoming meeting requests via notifications or in your email and accept them to have them synced to your personal calendar.

Meet at the show

Attend to your pre-scheduled meetings and be on time.

• Rate

I

Give anonymous feedback on your meeting with "Good", "Bad" or "Didn't Happen" and give a reason for your rating to qualify your post-event follow-ups.

PRO TIP

To get the best recommendations of people to meet and increase the chances that people accept your meetings one element is absolutely crucial: complete your profile!

Add a profile image, fill out your summary and select your preferences in the event-specific questions.

PM

Date	
25th of February 2020	~
Time	
10:30 am - 11:00 am	\sim
Location	
Booth 101	~
Message	
Write why you would like to meet?	
Request Meeting	

0	Daria Danilina Visitor - London,UK - Booth 232 Summer Associate at Balderton Capital, MBA at London Business School, formerly Dropbox & HSBC Meet Interested Skip
	Potential Handshake
	John is interested in meeting you
	Looking to meet
	Venture Capital, Automative Industry, Government Service Providers and Software Developers
	Interested In
	Artificial Intelligence, Multi Agent Systems and Natural Language Processing
	Common Connections
	Steffan Ellay, John Doe and Pablo Fernandez
	Common Industry
	Daria also works in Computer Software
	Common connections

Besides being able to request meetings, mark people with "interested" or "skip". If someone is also interested in you, chat with them and grow your network!